

Professional, Smart & Healthy Air Solutions

Haier Heating Solutions The solution for your Hot Water Comfort



To see more of our hot water range please visit www.haierhotwatersolutions.eu



Introduction

A heat pump is a renewable, 'green energy', alternative to a boiler. Air source heat pumps extract energy from the air in order to heat your home. They have the potential to both reduce your environmental impact and lower your fuel bills.

At Haier we are committed to providing reliable comfort heating and hot water solutions for your every day use. Our heating alternatives to traditional heating systems such as gas boilers aim to help reduce environmental impact without any impact on your comfort.

Index



Air to water heat pumps

Pages: 3-19



A CONTRACTOR OF A CONTRACTOR







Super Aqua A2W Heat Pump Range



A2W Model Line-up



What is a Haier Super Aqua?

The Haier Super Aqua Air to Water Heat Pump uses free renewable energy from the outside air as a heat source for space heating and providing domestic hot water. This energy efficient and environmentally-friendly solution substantially reduces energy consumption, running cost and CO₂ emissions in heating compared to conventional oil and gas boilers.

Hot water supply to support a full range of heat distribution choices





0

Haier

. |----| Haier

Ċ.

Super Aqua A2W Heat Pump Monobloc

laie

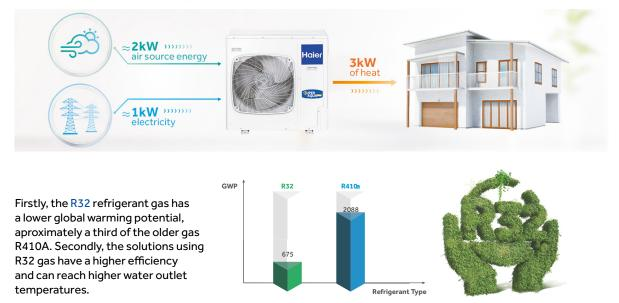
A2W Heat Pump - Monobloc

Why Choose the Haier Super Aqua Monobloc

The Monobloc range is ideally suited for install by traditional plumbers as the refrigerant circuit is sealed and the pipework from the outdoor to indoor carries only water.

Environmentally-friendly

The Super Aqua air to water heat pump is an environmentally friendly alternative compared to conventional oil and gas boilers. Our A2W solutions uses the outside air to create free renewable energy which is then used as heat source for space heating and hot water. This provides an energy efficient and environmentally-friendly solution which substantially reduces energy consumption, running cost and CO2 emissions in heating.



Complete Comfort

The Super Aqua Monobloc offers an integrated heating solution that guarantees complete comfort in your home. Leaving water temperature ranges from 5°C to 60°C, which provides comfortable cooling and heating for users. In addition, production of domestic hot water is guaranteed all year round.

Through the terminal box ATW-A01 the production of domestic hot water can be managed with the 3-way valve installed externally to the unit. It's possible to choose the most suitable type of application for each environment and satisfy every need through the combination of the applications in a system.





Wide Application

The Super Aqua Monobloc ranges from 4kW to 16kW, and is suitable for both residential and and small to medium sized commercial applications.

Smaller capacity units can be applied to new build residential buildings with their improved insulation whilst the medium-capacity system can be applied to refurbishments.

Super Aqua's high capacity system is suitable for installation in small to medium sized commercial applications, such as Café's, restaurant, dental practices and hair salons.



Low sound levels

Compressor

Due to the high efficiency Scroll Inverter driven compressor the Super Aqua operates at a low sound level. Additionally anti-vibration mounts are used for quiet operation and low vibration.

Avial fan

A brushless DC fan motor and aerodynamically optimised impeller are used to reduce noise and vibration reduction.

Pipeline design

The Super Aqua's pipeline is structured and designed effectively to avoid any noise and vibration generation.



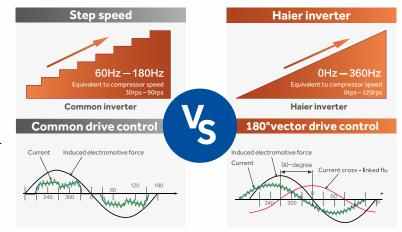
In addition, quiet mode is available for comfortable operation at night.

Energy Saving

Full DC inverter technology

The use of a full DC inverter twin rotary compressor generates energy saving as it has a smaller size and higher efficiency.

The variable frequency stepless speed control motor delivers further energy savings. Additionally the use of a water-cooled canned rotor pump achieves lower sound levels and higher efficiencies.



High Reliability

Intelligent anti-freezing technology

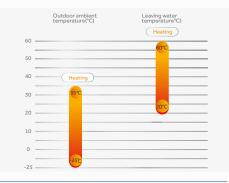
Our multi-sensor protection is designed to avoid freezing of the water system. In winter, when the sensor detects that the water temperature is below 3°C, the pump will turn on to prevent the water system from freezing.

The flow switch monitors the water flow and sounds an alarm when it goes below the minimum flow value, ensuring continuous reliability by avoiding any freezing issues.

Wide operation range

Leaving water temperature ranges from 5° C to 60° C providing comfortable cooling and heating for users. 60° C leaving water temperature can be maintained even when outdoor ambient temperature is down to -25° C(5kW unit).





Convenience

Easy control

The controller comes in a modern white finish with touch screen making the device modern, clean and aesthetically pleasing. The backlight and intuitive icons ensures it is simple and easy to use. The built-in weekly timer allows pre-set automatic control and error codes display in case of a fault, as well as a historic log to ensure easier maintenance.



Haief HVAC Solutions



Specification & Dimensions Super Aqua Monobloc







AU052FYCRA(HW)

AU082FYCRA(HW)

AU112FYCRA(HW) AU162FYCRA(HW)

Model			AU052FYCRA(HW)	AU082FYCRA(HW)	AU112FYCRA(HW)	AU162FYCRA(HW)		
	Capacity	kW	5.00	7.80	11.0	16.00		
Heating (LWT 35°C / OAT 7°C)	Power input	kW	0.99	1.77	2.61	3.86		
(2.11.33.67,67.17.67	СОР	-	5.05	4.40	4.22	4.15		
	Capacity	kW	5.00	7.01	9.99	14.01		
Heating (LWT 55°C / OAT 7°C)	Power input	kW	1.64	2.76	4.40	5.63		
(2111 33 67 67 17 67	СОР	-	3.05	2.54	2.27	2.49		
	SCOP	-	4.59	3.87	4.35	4.00		
Space heating Average climate	ns	%	181	152	171	157		
water outlet 35°C	Energy class	-	A+++	A++	A++	A++		
	SCOP	-	3.32	2.90	3.20	3.09		
Space heating Average climate	ns	%	130	113	125	121		
water outlet 55°C	Energy class	-	A++	A+	A++	A+		
	Capacity	kW	5.00	7.00	13.50	16.00		
Cooling (LWT 18°C / OAT 35°C)	Power input	kW	1.00	1.89	2.94	3.64		
	EER	-	5.00	3.70	4.60	4.40		
	Capacity	kW	5.00	5.50	11.50	14.50		
Cooling (LWT 7°C / OAT 35°C)	Power input	kW	1.56	2.34	3.83	4.92		
	EER	-	3.20	2.35	3.00	2.95		
Outdoor operating	Heating	°C	-25 ~ 35	-20 ~ 35	-20 ~ 35	-20 ~ 35		
temperature range	Cooling	°C	10 ~ 46	10 ~ 46	10 ~ 46	10 ~ 46		
Leaving water	Heating	°C	25 ~ 60	20 ~ 55	20 ~ 55	20 ~ 55		
temperature range	Cooling	°C	5 ~ 20	5 ~ 20	5 ~ 20	5 ~ 20		
Water flow rate		L/min	14.30	23.00	31.50	45.80		
Water piping connection	Inlet/Outlet	inch	3/4	1	1	1		
	Quantity	-	1					
Compressor	Туре	-	DC inverter twin rotary					
	Туре	-		R	32			
Refrigerant	Charge/CO2 Eq.	kg/T	1/0.675	1.15/0.777	2.40/1.620	2.60 / 1.755		
Net dimension	(WxHxD)	mm	920 × 765 × 372	950 × 965 × 370	950 × 1500 × 370	950 × 1490 × 370		
Packing dimension	(WxHxD)	mm	1045 × 875 × 480	1010 × 1108 × 458	1010 × 1638 × 480	1010 × 1638 × 480		
Net/Gross weight		kg	69/80	87/97	145/157	145/157		
Sound power level		dB(A)	61	64	67	68		
Power supply		~/V/Hz	1, 220-240, 50/60	1,220-240,50/60	1,220-240,50/60	1,220-240,50/60		
Max. running current		А	13.5	21.3	24.3	31.7		
Recommended circuit breaker		А	30	32	32	40		
	Wired controller	1		YR-E27 (Standard)			
Accessory	Filter	1	Standard					

Note:

1. Efficiency data is based on EN14511.

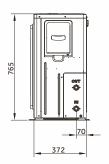
2. LWT: Leaving water temperature; OAT: Outdoor air temperature. 3. Sound level values are measured at a semi-anechoic room. And the sound power level values are based on measurement of EN2012 under conditions of EN14825.

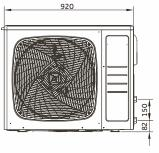
4. The above data may be changed without notice for future improvement on quality and performance.

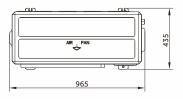


Outline dimension - Super Aqua Monobloc

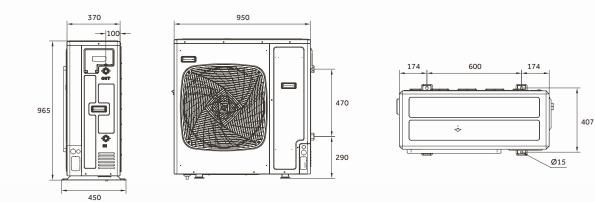
AU052FYCRA(HW)



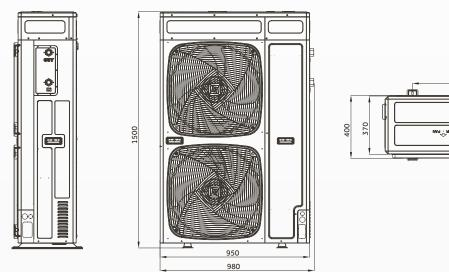


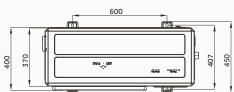


AU082FYCRA(HW)



AU112FYCRA(HW)/AU162FYCRA(HW)









NEW Super Aqua A2W Heat Pump Split



NEW A2W Heat Pump - Split

Why Choose the Haier A2W Split?

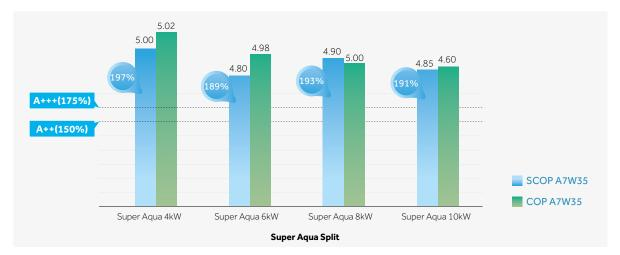
The application of a split system allows greater flexibility in the location of the outdoor unit due to the longer pipe lengths available on the smaller diameter pipes.

An air-to-water heat pump (AWHP) is a cheaper and more sustainable way to heat a living space. With an AWHP, 75% of the total energy comes from a completely renewable source: air. It is powered by electricity which is a more sustainable and cheaper alternative to gas. For each kilowatt of electricity consumed by a heat pump, approximately 4kW of thermal energy is generated, making it considerably more efficient then a condensing gas/oil boiler.

This system is perfect for both space heating and domestic hot water supply.

Wide Application

The seasonal space heating energy efficiency class is up to A+++ at 35°C leaving water temperature and A+++ at 55°C leaving water temperature.



High leaving water temperature

Haier Super Aqua is suitable for both underfloor heating and radiators. High leaving water temperature of 60° C is guaranteed without using backup heaters even when the outdoor temperature is down to -14°C.





Ultimate Comfort

Backup heater

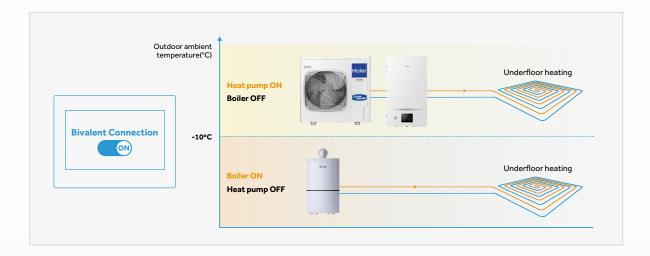
When the outdoor ambient temperature is too low the leaving water temperature cannot meet the set temperature. In this instance the inbuilt electric 'back up heater' is designed to meet the required exit water temperature.



Hybrid connection

Super Aqua solutions can integrate backup energies like gas boilers or solar thermal and use them in the most efficient way possible. For example, in the bivalent connection mode the system will choose gas boiler under -10° ambient temperature and change over to air-to-water energy when temperature rises above that point, reaching maximum efficiency for your system.

When hybrid connection is turned off, both boiler and heat pump conduct automatic control.



Emergency operation

Should the system fail at any point, the electric water heater will guarantee the required water temperature, ensuring uninterupted operation. In adding a hybrid system any other source of heater such as a gas boiler will also start operation.

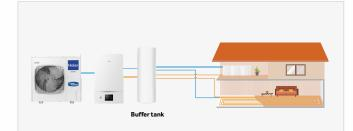




Fast DHW

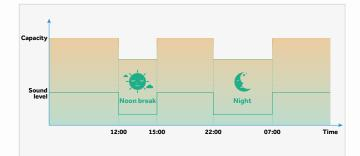
When Fast DHW is activated, the backup heater or auxiliary heating source will be activated at the same time together heat pump in order to reach DHW setting point as soon as possible, which will not affected by outdoor ambient temperature and compressor running time.

Note: 1.Only valid when DHW mode is selected. 2.Backup heater is allowed to be used or boiler is connected.



2 zones control

When there are different room temperature requirements, two zone temperature control through separate heating or cooling circuits is possible. Adjust and maintain two different water temperatures to achieve intelligent control and saving energy.



Quiet mode

The Quiet mode can work together with the timer function. To guarantee low sound levels during quiet periods such as night time.

To achieve the perfect confort standard, heat must be correctly managed according to the user's needs. Super Aqua includes functions that ensure that the performance is always the optimal, monitoring system and external conditions and including accurate control systems.

Climate curves

Both heating and cooling water temperatures are optimally configured when considering outdoor temperature, both in comfort and efficiency terms. The climate curve configuration allows the system to adapt to this outdoor temperature fluctuation with different temperature profiles tailored for each user's preferences.

Stable water temperature

Compressor rotation speed is controlled precisely thanks to inverter technology, which maintains the water temperature within a much smaller range compared to noninverter systems.

Low sound level

The soundproof material that covers the compressor, brushless DC fan motor and shielded low noise water pump, all ensure a silent performance both in indoor and outdoor units.

Ultimate Control



Easy control

Haier

There is a 5-inch colorful controller on the front panel of indoor unit. It can be easily operated through the touch screen and intuitive icons. In addition, an optional wired controller is available that can be installed in the living room or bedroom.

Check error information

If errors occur, the service engineer can not only check the current errors, but also the historical error records, which is convenient for fast troubleshooting.

Easy 3rd party BMS solution

The indoor unit integrates the MODBUS RTU communication protocol, and can be connected to a 3rd party BMS or BAS directly, with no additional Modbus gateway needed.

Check system

parameters

Many important parameters about the system can be checked through the 'System Status' function, including the system parameters, indoor unit parameters and outdoor units parameters. These parameters are helpful to diagnose the system and ensure optimum performance.



Scheduling programs

Users can create schedule programs, including naming the programs, timer on/off operation, mode selection, leaving temperature setting and the frequency etc.

Once the schedule program is set, the system will run according to the pre-set program automatically.

Mode selection

- 5 single operation modes: Cool, Heat, AUTO, DHW, Pool
- 5 combinations: Auto+Heat, Auto+Cool, Cool+DHW, Heat+DHW, Pool+DHW
- Default DHW first Priority


Note:

Cool mode can be disabled during installation. Only when it is activated, cool mode can participate the mode circulation; Pool mode is involved in the mode loop only when the pool function is available.

High Reliability

Convenient installation and maintenance

Haier's Super Aqua range includes multiple features that will make the installation and maintenance of our solutions easier. From internal components to the equipment design, every single detail is focused upon fast efficient installation providing them with the perfect tool for the job.



Multiple features coordinate to create the perfect easy installation design:

- Working parameter monitoring
- Configurable hot water priority and modes
- Program Schedule
- Easily accessible error log
- Convenient distribution of components
- Long available installation distance both in

water and refrigerant sides

- Multiple system configuration
- MODBus-ready for easy BMS configuration.

Safe performance

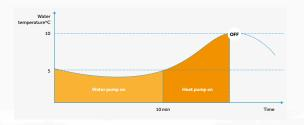
As Haier Super Aqua Split will be managing your daily hot water needs, it is essential that it is perfectly safe. With systems that ensure that the water is perfectly healthy and features that care about the machine's inner components and your home, the Haier Super Aqua Split solution is a carefree option for your home.

Sterilisation mode

With the sterilisation mode is activated, elimination of harmful bacteria is achieved by heating to 70°C the tank's water. This can be programed weekly or scheduled for set periods.

Anti-freeze

The anti-freeze program protects hydraulic parts from damage, the water pump will turn on when the water temperature drops below 5°C. When the water temperature is below 5°C for more than 10 minutes, the heat pump is turned on to protect the system.



Anti-rust water pump

The water pump runs for 60 seconds when inactive for more than 24 hours. This ensures that water is not stationary for extended periods of time which reduces the risk of rusting.

Smart Grid compatibility

Modern energy companies integrate in their power grids Smart Grid functions. This system sends a signal to all the connected devices that carries information on the energy cost real time. Equipment compatible with this feature can then adjust their behaviour to optimise savings.



Haier **HVAC** Solutions



Specification & Dimensions Super Aqua Split



AW042SSCHA AW062SSCHA







HU102WAMNA



HW-WA101DBT(Optional)

AW062SSCHA	A	W102SN	CHA F	HU102WAMNA		
Model			Super Aqua S 4	Super Aqua S 6	Super Aqua S 8	Super Aqua S 10
	Capacity	kW	4.00	6.00	8.00	10.00
Heating LWT 35 °C / OAT 7 °C)	Power Input	kW	0.80	1.20	1.60	2.17
LWI JJ C/OAI / C/	COP	W/W	5.02	4.98	5.00	4.60
	Capacity	kW	4.00	6.00	8.00	10.00
leating	Power Input	kW	1.49	2.18	2.82	3.66
LWT 55 °C / OAT 7 °C)	COP	W/W	2.69	2.75	2.84	2.73
	SCOP	-	5.00	4.80	4.90	4.85
Space heating Average climate	ns	%	197	189	193	191
vater outlet 35°C	Energy class	-	A+++	A+++	A+++	A+++
	SCOP	-	3.45	3.38	3.32	3.30
Space heating		%	135			129
Average climate vater outlet 55°C	ns			132	130	
	Energy class	-	A++	A++	A++	A++
Cooling	Capacity	kW	4.00	6.00	8.00	10.00
LWT 18 °C / OAT 35 °C)	Power Input	kW	0.85	1.26	1.90	2.50
	EER	W/W	4.70	4.75	4.20	4.00
	Capacity	kW	4.00	6.00	8.00	9.00
Cooling LWT 7 °C / OAT 35 °C)	Power Input	kW	1.29	1.97	2.63	3.00
	EER	W/W	3.10	3.05	3.04	3.00
Jnit interior			HU062WAMNA	HU062WAMNA	HU102WAMNA	HU102WAMNA
eaving water	Heating	°C	15~60	15~60	15~60	15~60
emperature range	Cooling	°C	5~25	5~25	5~25	5~25
Sound power level		dB(A)	42	42	42	42
	Capacity	kW	1+3	1+3	1+3	1+3
Backup electric neater capacity		-	3	3	3	3
Expansion vessel	Levels					
apacity		L	5	5	5	5
Pump	Туре	-	Variable speed	Variable speed	Variable speed	Variable speed
unp	Power input	W	75	75	75	75
Vater flow rate		L/min	11.5	17	23	28.7
Water pipe connection	Inlet/Outlet	inch	R 1	R 1	R 1	R 1
	Liquid	mm(inch)	6.35 (1/4)	6.35 (1/4)	9.52 (3/8)	9.52 (3/8)
Pipe diameter	Gas	mm(inch)	15.88 (5/8)	15.88 (5/8)	15.88 (5/8)	15.88 (5/8)
Vet dimension	(WxHxD)	mm	480 × 850 × 310	480 × 850 × 310	480 × 850 × 310	480 × 850 × 310
Packing dimension	(W×H×D)	mm	580 × 1020 × 460	580 × 1020 × 460	580 × 1020 × 460	580 × 1020 × 460
Net / Gross weight			41/53	41/53	43 / 55	43 / 55
•		kg				
Power supply		~/V/Hz	1/220-240/50/60	1/220-240/50/60	1/220-240/50/60	1/220-240/50/60
flax running current		A	20	20	20	20
Built-in circuit breaker		A	63	63	63	63
Jnit exterior	0.1	*0	AW042SSCHA	AW062SSCHA	AW082SNCHA	AW102SNCHA
Dutdoor operating	Cooling	°C	10~48	10~48	10~48	10~48
emperature range	Heating	°C	-25~35	-25~35	-25~35	-25~35
Compressor	Quantity	-	1	1	1	1
501110103501	Туре	-	DC inverter twin rotary	DC inverter twin rotary	DC inverter twin rotary	DC inverter twin rotar
Refrigerant	Туре	-	R32	R32	R32	R32
leingerant	Charge/CO2 Eq.	kg/T	1.2/0.81	1.2/0.81	1.6 / 1.08	1.6 / 1.08
	Liquid	mm(inch)	6.35 (1/4)	6.35 (1/4)	9.52 (3/8)	9.52 (3/8)
Pipe diameter	Gas	mm(inch)	15.88 (5/8)	15.88 (5/8)	15.88 (5/8)	15.88 (5/8)
lax refrigerant pipe leng	th	m	30	30	50	50
flax height difference be		m	20	20	30	30
ipe length without addit		m	10	10	10	10
	*					
dditional charging volur	ile ile	g/m	20	20	38	38
aund areas		dB(A)	44	45	49	53
		dB(A)	58	61	65	68
Sound power level	A	mm	920 × 760 × 372	920 × 760 × 372	950 × 965 × 370	950 × 965 × 370
ound power level Net dimension	(W×H×D)					1030 × 1090 × 480
ound power level Net dimension Packing dimension	(W×H×D) (W×H×D)	mm	1050 × 980 × 500	1050 × 980 × 500	1030 × 1090 × 480	
Sound power level Net dimension Packing dimension			1050 × 980 × 500 55 / 67	1050 × 980 × 500 55 / 67	1030 × 1090 × 480 76 / 86	76 / 86
Sound power level Net dimension Packing dimension Net / Gross weight		mm				
Sound pressure level Sound power level Net dimension Packing dimension Net / Gross weight Yower supply Max running current		mm kg	55 / 67	55 / 67	76/86	76 / 86
ound power level Net dimension Packing dimension Net / Gross weight Power supply	(W×H×D)	mm kg ~/V/Hz	55 / 67 1/220-240/50	55 / 67 1/220-240/50	76/86 1/220-240/50	76/86 1/220-240/50

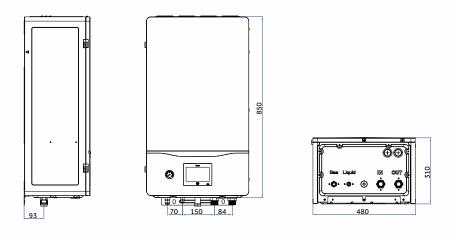
"Note: 1.Accordng to EN14511, EN14825 (EU) and No 811/2013(EU). 2. LWT: Leaving water temperature; OAT: Outdoor air temperature.

Sound level values are measured at a semi-anechoic room. And the sound power level values are based on measurement of EN2102-1 under conditions of EN14825.
The above data may be changed without notice for future improvement on quality and performance.

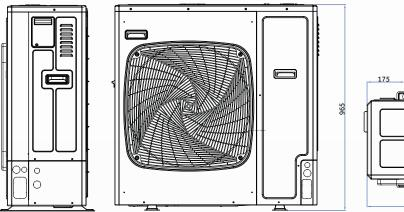


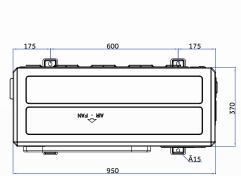
Outline dimension - Super Aqua Split

HU062/102WAMNA

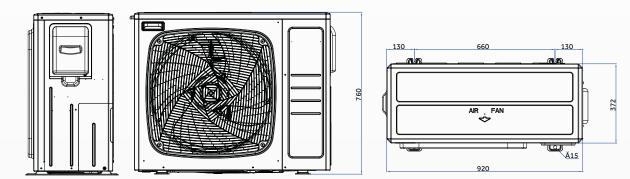


AW082/102SNCHA





AW042/062SSCHA



Heat Pump Water Heater

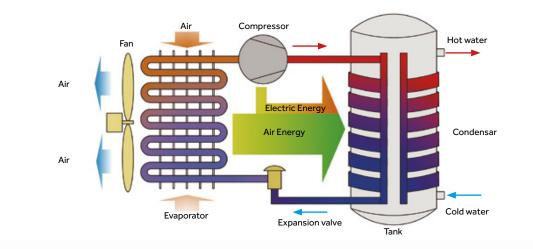
Haief HVAC Solutions

Haier

What is a Heat Pump Water Heater?

Our range of Heat Pump Water Heaters provides a direct solution to your hot water necessities. It combines the renewable energy of an aerothermal source with a storage capacity of 80-300 L, allowing it to adapt to a wide range of applications ranging from small homes to light commercial. This system will provide domestic hot water at a fraction of the cost of older technologies, and the installation will only involve water piping so it's suitable for renewing previous hot water installations easily and conveniently.

How it works



To understand the concept of heat pumps, imagine a refrigerator working in reverse. While a refrigerator removes heat from an enclosed box and expels that heat to the surrounding air, a HPWH takes the heat from surrounding air and transfers it to water in an enclosed tank.

A refrigerant (R134A) changes state, through compression and expansion cycles, absorbing the heat in the air at low temperature and transferring it to domestic water at a higher temperature.



Haier HVAC Solutions

Condenser Design



Micro-channel condenser

The micro-channel condenser has larger contact surface for better heat transfer performance and less refrigerant consumption.



Bottom Coil

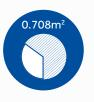
An extra coil fitted to the bottom of the tank increases the heat exchnage area to deliver more hot water and contributes to better efficiency.

Condenser micro-channel vs coil pipe









Multiple channel design

Every piece of a micro-channel condenser has 18 micro-channels, which compared to the single-channel coil pipes offer much more contact surface.

Titanium - aluminum alloy for better corrosion & heat resistances

Micro-channel: 1500 hours salt spray test Coil pipe: 200 hours salt spray test

Reduces the pressure drop which improves compress efficiency by 6%

Micro-channel: pressure drop 0.03Mpa Coil pipe: pressure drop 0.15Mpa

Larger contact surface improves heat transfer efficiency by 30%

Micro-channel: contact surface 0.708m² Coil pipe: contact surface 0.236m²

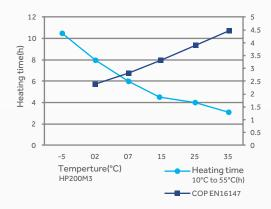


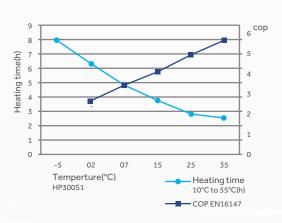






Performance curve







Control panel-Monobloc

5" LED display with simple and user friendly touch control allows access to the 4 working modes

AUTOmode

The Heat pump will work in priority with the electric heater as a backup.

ECOmode

The Heat pump uses off-peak electricity to minimise the expenses.

BOOSTmode

The Heat pump and electric heater starts up at same time to deliver hot water as fast as possible.

VACATION mode

The unit stays in stand by mode during the vacation and then restarts in auto mode to prepare enough hot water just one day before the user retuns from vacation.

Control panel-Split

5" LED display with simple and user friendly touch control allows access to the 5 working modes

AUTOmode

The Heat pump will work in priority with the electric heater as a backup.

ECOmode

The Heat pump works 24 hours however the electric heater only works during off peak condition.

ECOmode+

Both the Heat pump and electric heater only work under off peak conditions.

VACATIONmode

The unit stays in stand by mode during the vacation and then restarts in auto mode to prepare enough hot water just one day before the user retuns from vacation.

BOOSTmode

The Heat pump and electric heater work at same time to deliver rapid hot water.



HP200M3 HP250M3 HP250M3 C



HP200S1 HP300S1





HP80M5 Monobloc HP110M5 HP150M5



Easy to install

Plug and play like electric water heater, easy to install and replace.



Eco Power

Works under low tariff hours to reduce electric cost



Micro-channel Condenser

The micro-channel condenser has larger contact surface for better heat transfer performance and less refrigerant consumption.



Fast Heating

Powerful compressor enables faster heating.

-	
\rightarrow	

Slim Body

Slim body design saves space.

Comfort

- Multi mode functionality including Eco, Boost,
- Auto, Anti-legionella & Vacation
- Additional heating element
- Timer control for Peak Power settings
- Hot water volume display

Efficiency & Energy Saving

- COP@7°C= 2.7 (HP80M5/HP110M5)
- Noise level \leq 50 dB(A)
- Working temperature : -7°C~45°C
- Micro-Channel condenser

Quality

- Magnesium anode protection
- Titanium enamel steel tank
- 50 mm PUF insulation

Design

- LED display with touch control
- Off peak power















Haier HVAC Solutions

Model	Α	В	с	D	E	F
HP80M5	492	140	1170	538	159	362
HP110M5	492	140	1320	538	159	362
HP150M5	492	140	1680	538	159	470
			•		ί	Jnit: mm

years Electrical Water Heater sales for 5 years





Fan Expansion Valve Evaporator Compressor Control box Micro-channel condenser Electric heater Bottom coil Condenser

age, Haier aims to become a Networked Enterprise

Model	HP80M5	HP110M5	HP150M5
Installation	Vertical wall-hung/ducted	Vertical wall-hung/ducted	Vertical wall-hung/ducted
Tank volume (L)	82	102	149
Rated voltage/ frequency (V/Hz)	220~240V/50Hz	220~240V/50Hz	220~240V/50Hz
Tank rated pressure (bar)	8	8	8
Corrosion protection	Magnesium anode	Magnesium anode	Magnesium anode
Water proof grade	IPX4	IPX4	IPX4
Assembled System			
Electric backup power (W)	1200	1200	1200
Average input - heat pump only(W)	240	240	240
Maximum input- heat pump only(W)	350	350	350
Maximum power input (W)	1550	1550	1550
Default temperature setting (°C)	55	55	55
Temperature setting range with heater (°C)	35-75	35-75	35-75
Temperature setting range heat pump only (°C)	35-65	35-65	35-65
Refrigerant type / Weight (kg)	R134a/0.45	R134a/0.45	R134a/0.46
Noise power dB(A)	50	50	50
Working temperature - heat pump only (°C)	-7-45	-7-45	-7-45
Working temperature - system (°C)	-7-45	-7-45	-7-45
Performance			
Type of extraction	Exterior	Exterior	Exterior
COP@7 °C (EN16147)	2.72	2.64	3.14
COP@14 °C (EN16147)	3.17	3.19	3.58
Heating up time (h) (@7°C)	4h58	6h35	10h29
Heating up time (h) (@14°C)	4h09	5h23	8h28
Tapping cycle (EN16147)	М	М	L
Maximum volume of usable hot water (L) V40 (EN16147)	102.5	132.6	193
Water heating energy efficiency class (ERP)	A+	A+	A+
Dimensions and connections			
Water outlet connection	G1/2"M	G1/2"M	G1/2"M
Water intlet & Drain connection	G1/2"M	G1/2"M	G1/2"M
Safety valve connection	G1/2"M	G1/2"M	G1/2"M
Product Dimensions (WxHxD) (mm) Tank unit/external unit	537 x 1170 x 492	537 x 1320 x 492	492 × 537 × 1680
Packing dimensions (WxHxD) (mm) Tank unit/external unit	587 x 1247 x 587	587 × 1397 × 587	587 × 587 × 1894
Gross weight (kg)	59	64	89
Net weight (kg)	51	55	67
Load qty. 40HQ	160	80	80





HP200M3 HP250M3 HP250M3 HP250M3C Monobloc



PV

In combination with Photovoltaic panels you can set the unit to optimise the use of electricity

Easy to install Plug and play like electric water heater, easy to install and replace



Eco Power

Works under low tariff hours to reduce electric cost.



Micro-Channel Condenser

The micro-channel condenser has larger contact surface for better heat transfer performance and less refrigerant consumption.



Fast Heating

Powerful compressor enables faster heating.



Slim Body

Slim body design saves space.

















Installation

Smart Vacation



haierhotwatersolutions.eu 26

High Efficiency/Economy A+ Energy Class

- COP up to 3.56
- Multiple energy source capability (HP250M3C only)
- High performance compressor
- Micro channel condenser
- 50mm PUF insulation
- Off peak electricity timmer setting
- ECO Mode heat water with heat pump only
- Vacation mode for optimum system utilisation

Easy Installation

Our monoblock heat pump water heater can be easily installed to replace a traditional electric storage water heater. Compared with the split heat pump water heater, a monoblock is more flexible where it can be installed.

When installed in locations such as basement, a monoblock provides cooling and dehumidification benefits.

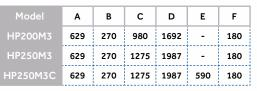
Health

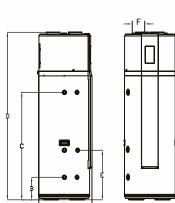
Every 7 days, the ABT feature will raise tank water temperature to 65°C, to sanitise the inner tank with this automatic anti-bacteria technology, ensuring clean healthly water.





Expansion valve		
Evaporator		
Compressor	1	2001
Control box	7	
	0.0	
Micro-channel condenser		
Electric heater		
Heat exchanger	00	
Bottom coil	-	1



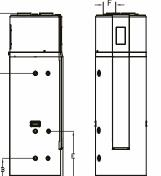


Unit:MM

-

-

-



•				
•		1		
	_			1000

Model	HP200M3	HP250M3	HP250M3C
Tank			
Tank volume (L)	195	246	240
Rated voltage/ frequency (V/Hz)	230V/50Hz	230V/50Hz	230V/50Hz
Tank rated pressure (bar)	7	7	7
Extra exchanger design / area	No	No	1m ²
Corrosion proof	Magnesium anode	Magnesium anode	Magnesium anode
Performance			
Type of extraction	Ambient / Exterior	Ambient / Exterior	Ambient / Exterior
COP@7 °C (EN16147)	3.04	3.02	3.10
COP@15 °C (EN16147)	3.39	3.41	3.56
Tapping cycle (EN16147)	L	L	L
Electric backup power (W)	1500	1500	1500
Average input - heat pump only(W)	495	495	495
Maximum input- heat pump only(W)	625	625	625
Maximum power input (W)	2125	2125	2125
Standby power input/ Pes(W)	27	27	27
Vmax	224	311	332
Heating up time (h) (@7°C)	5h30	7h21	6h55
Heating up time (h) (@15°C)	4h41	6h10	6h
Default temperature setting (°C)	55	55	55
Temperature setting range with heater (°C)	35-75	35-75	35-75
Temperature setting range heat pump only (°C)	35-65	35-65	35-65
Refrigerant type / Weight (kg)	R134a/0.9	R134a/0.9	R134a/0.9
Noise power db(A)	57	58	59
Working temperature - system (°C)	-7-45	-7-45	-7-45
Dimensions and connections			
Product Dimensions (WxHxD) (mm) Tank	629 × 1692 × 600	629 × 1987 × 600	629 × 1987 × 600
Packing dimensions (WxHxD) (mm) Tank	695 × 1940 × 736	695 x 2250 x 736	695 x 2250 x 736
Gross weight (kg)-Tank/external unit	103	116	132
Net weight (kg)-Tank/external unit	91	102	119
Load qty. 40HQ	51	51	51





HP200S1 HP300S1

Split

Micro-channel Condenser

The micro-channel condenser has a larger contact surface for better heat transfer performance and less refrigerant consumption.



Fast Heating

Powerful compressor enables faster heating.

ECO

Eco Power

Works under low tariff hours to reduce electric cost.

Efficiency & Energy Saving

- A+ Energy Class
- COP is up to 3.8
- High performance compressor
- Micro-channel condenser
- 50mm PUF Insulation
- Off peak electricity timmer setting
- ECO Mode heat water with heat pump only
- Vacation mode for optimum system utilisation

Large Capcity Hot Water

- 200L & 300L Capacity
- Maximum volume of usable hot water (L) V40 (EN16147) is Up to 382L (HP300S1).
- High performance heat pump compressor
- Maximum water temperature using only the heat Pump is Up to 65°C

Quick Heating

- 2150W electric heating element
- Under boost mode, the heat pump and electric heating element will work together to generate hot water quickly.

















Auto Defrost

Anti-freeze **High Efficiency**

Smart Boost

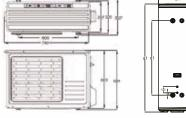
Quiet Operation



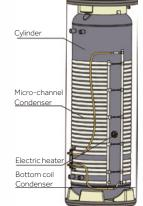




Model	A1	B1	C1	D1			
HP200S1	1765	512	522	1270			
HP300S1	1795	600	610	1242			
Unit:MM							
			2				



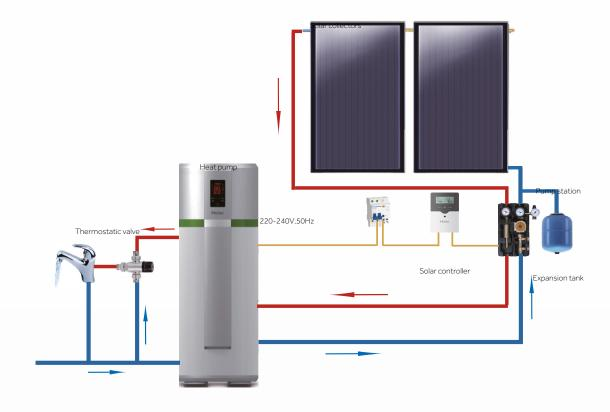




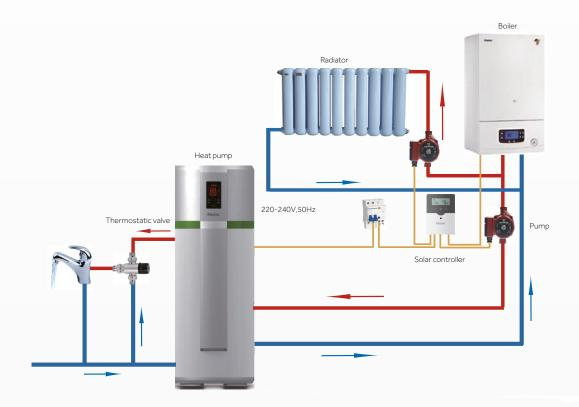
HP300S1
TS300HE-S1
UE1.5-S1
293
230V/50Hz
8.5
Magnesium anode
IPX4
2150
850
1350
3500
55
35-75
35-65
R134a/1.5
64
-7-45
-7-45
Exterior
3.2
3.8
4h49
3h49
XL
29
382.6
A+
G3/4"F
G3/4"F
G3/4"F
5/899 x 352/681 x 632/600
8/960 x 425/735 x 737/696
8/960 x 425/735 x 737/696 112/48



Connection to solar collectors(HP250M3C)



Connection to gas boiler(HP250M3C)





Notes



HVAC Solutions

For more information on our hot water range visit www.haierhotwatersolutions.eu



Haier HVAC European HQ Via Marconi, 96. 31020 Revine Lago (TV) - Italy haierhvac.eu